

Number: 01

Foiling Week Pensacola_How To Enter The Event

Source: Organizing Authority Published: 2024-10-22 08:49

Notice:



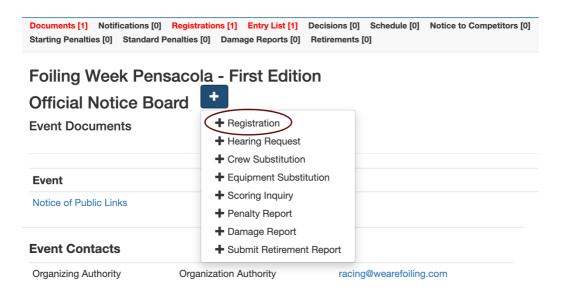
How To Enter The Event

Please follow the below steps to enter the Foiling Week Pensacola event.

1. On any RRS Event page click on the "+" icon:

Documents [1] Notifications [0] Re Starting Penalties [0] Standard Penal	istrations [1] Entry List [1] Decisions [0] Schedule [0] Notice to Competitors [0] ies [0] Damage Reports [0] Retirements [0]
Foiling Week Pensae Official Notice Board	
Event Documents	 + Registration + Hearing Request + Crew Substitution
Event	+ Equipment Substitution
Notice of Public Links	 Scoring Inquiry Penalty Report
Event Contacts	 Damage Report Submit Retirement Report
Organizing Authority C	rganization Authority racing@wearefoiling.com

2. Click on the "Registration" link:




3. Complete the required registration information:

ompetitor Information		
Туре	Competitor	
Class	Select Class ~	
Country	Select Country ~	
Sail Number		
Boat Name		
vinn av Information		
kipper Information		
First Name		
First Name		
Last Name		
Last Name		

4. If registering a double-handed boat, add a crew member:

Crew		
First Name		
Last Name		
Email		
Phone		
	(include country code)	
MNA Code	Australia (AUS)	
MNA Number		
Gender	N/A ~	
Birth Date		
		Remove this Crew
+ Add Crew		

5. Click the "Complete Competitor Information" button




6. On the "My Registration" page, click on the fee due to proceed with payment:

Foiling Week Pensacola - First Edition +										
* This is the history of your registrations										
Event	Name	Class	Division	Country	Sail Number	Created At	Paid?	Status	Actions	
Foiling Week Pensacola - First Edition	Caterina Degli Uberti	test		AUS	1	2024-10-20 21:47	£5 .due	Complete	11	×

7. Select "Pay with Credit Card"

Foiling Week Pen Registration Payment Explanation	sacola - First Edition			
Fee Information				
Quantity	Description	Fee	Тах	Subtotal
	Test Fee	£5	£0	£5
			Total	£5
	Pay With Credit Card Cancel			

8. Enter your credit card information:



9. Once the payment is completed, a check icon will appear in the "Paid" column:







Printed at 2025-04-30 08:49